

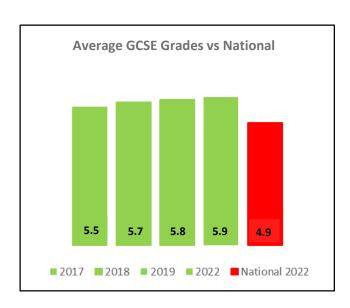
## **2022 Examination Results**

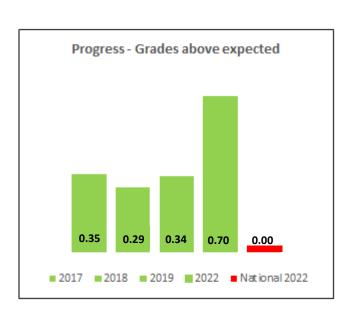
## **2022 RESULTS**

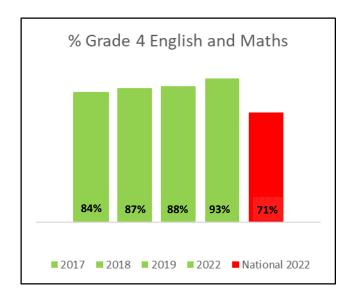
This year's examination results are the best the school has ever achieved. This is testament to the hard work of both our pupils and staff over the last few years. The resilience and positivity shown by our pupils during this time has been remarkable and the results speak for themselves.


Measure	National	<b>Broughton High School</b>
Average GCSE grade	4.9	5.9
Grade 4+ English and Maths	71%	93%
Grade 5+ English and Maths	52%	78%

During the last four years of GCSE and vocation examinations, results at Broughton have continued to improve.









<b>GCSE Subjects</b>	9 - 7 %	9 - 5 %	9 - 4 %
Art	42.9	100	100
Biology	73.3	100	100
Business	28.9	71.1	94.7
Chemistry	71.7	100	100
<b>Combined Science</b>	16.9	74	92.6
<b>Computer Science</b>	58.8	82.4	100
Design Technology	44.4	85.2	100
Drama	40	86.7	100
English Language	37.4	86.3	96.2
<b>English Literature</b>	36.3	81	93.3
Food & Nutrition	41.2	76.5	100
French	42.3	94.4	98.6
Geography	51.5	84.2	92.1
German	38.5	74.4	82.1
History	42.9	64.3	78.6
Mathematics	34.8	82.6	93.5
Music	66.7	88.9	88.9
Physical Education	55.8	86	90.7
Physics	65	100	100
Religious Studies	44	80	90

<b>Vocational Subjects</b>	Level 2 Distinction*- Level 2 Distinction %	Level 2 Distinction*- Level 2 Merit %	Level 2 Distinction*- Level 2 Pass %	Level 2 Distinction*- Level 1 Pass %
Engineering	21.4	83.3	100	100
Health and Social Care	17.6	67.6	97.1	100
Travel and Tourism	20.8	50	100	100
Enterprise	0	21.4	85.7	100
iMedia	16.7	22.2	44	100